

heckert

HEC Machining Centers

HEC 500 / HEC 630 / HEC 800 Athletic HEC 500 X5 / HEC 630 X5 / HEC 800 X5



Flexible production – high efficiency and precision.


As all-round machining centers, the 4-/5-axis Horizontal machining centers of the Athletic and X5 series are perfect for a wide field of application in all areas of the metalworking industry.

The modular design of the centers provides an individual production solution. In this regard, the work spindle is available in horizontal design (variable regarding performance and speed) as pivoting horizontal/vertical milling head for 5-side machining and as adjustable NC quill in order to machine deep surfaces and holes.

With a combined rotary and pivoting unit, the machining centers HEC 500 X5 / 630 X5 / 800 X5 turn to 5-axis centers. In order to increase the process integration, rotationally symmetric machining such as turning and turn-milling are feasible with the option MT (Multitasking).

With a high-accuracy package as option, the positioning accuracy in the traverse axes is improved. Thus, the quality of the workpiece machining is enhanced.

The high flexibility and productivity, the reduction of the nonproductive downtimes and the energy-efficient design of the machining centers ensure the reduction of the production time per work piece and saving of maintenance and operating costs while complying with ecological requirements.





Innovations for high customer benefit.



High stock removal rate

by powerful gear spindle with AC motor with drive powers up to 83 kW or highly dynamic motor spindle

Flexibility of the work spindle

optionally

- Horizontal design with speed up to 15,000 rpm
- Pivoting horizontal/vertical milling head
- for 5-side machining
- NC quill with 500 mm adjustment range

Machining of large workpieces

by optimum interference diameter and high traverse paths in the linear axes

High dynamics in the adjustment axes

by digital AC feed drives with rapid traverse up to 65 m/min

High machining quality and long-term accuracy

by profiled rail guides in all linear axes with preloaded guiding carriage as well as preloaded ball screw drives with counter bearing

Thermal stability

Thermo-symmetric design and high rigidity (FEM calculation) of the main sub-assemblies machine bed, slide and stand

Optimum cutting conditions

- Minimum quantity lubrication for dry machining
- Wet machining with coolant supply via nozzles or by the spindle and tool center with a pressure up to 80 bar, task-tailored coolant filtration

Multi-side machining with precision

NC rotary table with direct drive up to 80 rpm, input resolution 0.001 degrees und reversal error Umax 2"

Complete machining with 5th NC axis

Combined NC rotating and tilting unit with the series HEC 500 X5, HEC 630 X5 and HEC 800 X5

Turning and turn-milling

Additional package MT (Multitasking) with powerful direct drive for speeds up to 500 rpm in the B-axis

High-accuracy package (option)

Water cooling and temperature control of important sub-assemblies and the precision production process improve the positioning accuracy of the adjustment axes.

Immediate readiness for operation

Compact machines for complete transport and foundation-free installation

User-friendly workpiece handling

Rotating load-unload station with $4 \times 90^{\circ}$ indexing, coupling device for hydraulic workpiece clamping devices with a maximum of 6 connections



Safe and quick swarf removal/ protection of the functional elements

The gantry design allows free swarf flow in the centrically arranged swarf conveyor. The formation of swarf clusters in the workspace is prevented. By using fixed plates, the functional elements are perfectly protected against swarf and coolant.

Low maintenance costs/ reduction of servicing costs

- Long-term grease lubrication for work spindle and table sub-assemblies
- Central lubrication for ball screw drives and profiled rail guides
- Fixed plates instead of telescopic covers
- CMS monitoring for collision detection and damage limitation

Quick automatic pallet change

with hydraulic lifting/pivoting changer

Innovative tool handling

- Chain magazines, either for 40, 60, 80 or 120 tools
- Tower magazine with 180 to 450 storage locations

Highly dynamic tool change

by hydraulic double-arm gripper and spindle-parallel arrangement of the tools in the magazine for low chip-to-chiptimes



Control and monitoring devices (partly as an option)

Tool breakage monitoring

- Optical probe and radio touch probe
- Speed monitoring of the tools
- Tool identification
- Adaptive control
- Monitoring of the utilization of the main drive
- Remote diagnosis

Intelligent service and diagnostic system SAM

Software solutions for improving the machine uptime, reduction of the maintenance costs and quick fault diagnosis

High energy efficiency

by using high-quality energysaving components and innovative development concepts


High ease of use


Ergonomically designed main control panel with 15" TFT color display, noise-absorbing workspace covering, emission extraction from the workspace and workspace flushing

Unattended production

Concatenation of the machining centers and extension with pallet storage and automatic workpiece transfer to flexible production systems

Power and dynamics reduce unit costs.







High stock removal rate

The demand for maximum cutting ability is satisfied by the horizontal work spindle with 2-stage high-precision gearbox and AC main motor (power up to a maximum of 83 kW). Design with motor spindle (speed max. 15,000 rpm) is optionally possible.

The compact, bending- and torsion resistant work spindle with 4-fold bearing guarantees high running smoothness and long-term accuracy. The work spindle is designed for tools with either hollow-shaft taper HSK-A 100, steep taper SK 50 form A and B, BT or CAT-50. The tools are securely clamped and hydraulically released via a disk spring package. The standard includes cleaning the spindle taper with compressed air during the tool change, blowing out of the internal coolant supply of the tools and the electronic spindle adjustment for the oriented spindle stop. HEC 800 Athletic with horizontal/vertical milling head, MT package and fast moving rotary table with pallet Ø 1,000 mm.

Machining of the crankshaft bearing bore hole to cylindricity 12 μm with 700 mm long boring bar.





Horizontal/vertical milling head

All design sizes can optionally be equipped with the H/V head. With it, the applications are extended, tooling times are reduced and clamping errors are eliminated. Hirth toothed rings ensure a high positioning precision after every pivoting movement. The work spindle is supported by 5 bearings. Its axial spindle offset (due to temperature fluctuations) and the sag are compensated automatically. A temperature stabilization is performed for the coolant unit.




The machining centers HEC 500/ 630/800 Athletic are optionally available with a 500 mm adjustable NC quill for machining deep holes and surfaces as well as long tours.

Optimum swarf removal


As a result of the cross bed principle with traveling column and the integration of all hydraulic and pneumatic power units into the basic machine, a high tightness is achieved and the leakage of media is prevented. Workpiece side and workspace are designed in such a way that a quick and safe swarf removal and coolant disposal is performed.

Machining with 500 mm adjustable NC quill.





Machining of a crankshaft bore hole with 800 mm long boring bar.



Dry machining

The swarf conveyor (with a width up to 1,000 mm) arranged centrally under the machine bed ensures a maximum swarf discharge volume within a very short time and thus creates ideal conditions for dry machining.

High loading mass

The workpiece side in gantry design with two feed drives for the pallet table offers the optimum condition for a high loading mass and high dynamics.

Optimum conditions for wet machining

The supply of the coolant is performed via adjustable ball nozzles or through the spindle or tool center with a maximum of 80 bar. Depending on the cutting material, various filter systems can be used. Emission extraction from the workspace, splash shower, cover rinsing and workspace rinsing with whirling nozzle are available as option.

Minimum downtimes and high machining accuracy.






Innovative tool handling

The automatic tool change is optimally designed for reducing the unproductive downtimes. The hydraulic tool doublearm gripper, the spindle-parallel arrangement of the tools in the chain magazine and the the optimization of the changing process guarantee minimum chip-to-chip-time.

The chain magazine has 40 and optionally 60/80/120 storages locations for tools up to a diameter of 325 mm, a length up to 800 mm and a unit weight up to 35 kg. With tool lengths up to 800 mm, inaccurate and time-consuming shift drilling can be omitted. In case of



a higher tool demand, the machining centers can be equipped with the new modular tower magazines with a storage capacity of either 180, 270, 360 or 450 tools. Tools and additional quipment with a diameter up to 340 mm, a length up to 800 mm and max. 50 kg unit weight can be stored.

Advantages of these magazines are high changing dynamics, optimum production process reliability, retooling during the machine run time and a high ease of use resulting from access to all tools.

Comfortable, quick and safe workpiece handling

Automatic change of tools up to a diameter of 340 mm, a length up to 800 mm and

a weight of max. 50 kg.

The NC rotary table with direct drive and absolute angle measuring system offers ideal conditions for multi-side and complete machining.

The input resolution of 0.001 degrees and the max. speed up to 80 rpm stand for precision and dynamics. A positioning spread Psmax 3" and a reversal error Umax 2" can be achieved. The pallets are available in square, rectangular or round design with threaded holes or T-grooves. The workpiece pallets can be equipped with a coupling unit for hydraulic workpiece fixtures with a clamping pressure of 30 to 240 bar. Tower magazine with storage capacity for 450 tools in the stage of extension.

Chain magazine with either 40, 60, 80 or 120 storage locations.



Ease of use on the load-unload station

The workpieces are loaded and unloaded on the load-unload station parallel to the machining time. The rotating design of the load-unload station with 4×90 indexing facilitates and reduces the tooling work significantly. The hydraulic lifting/pivoting unit exchanges the pallets both quickly and safely from the load-unload station into the workspace. Splash shower in the workspace and rinsing gun at the load-unload station clean workpiece and device. The workspace is cleaned by a whirling nozzle and cover rinsing device.

Increased production quality


A high-accuracy package (option) includes water cooling of the machine stand, the axis drives and the main spindle drive. Tempered ball screws are additionally used and the contact and support surfaces are scraped. Thus, the positioning accuracy in the adjustment axes is significantly improved (positioning uncertainty P[Tp] 0.004 mm).

High-level energy efficiency

Reduction in operating costs by:

 Recovery of the energy when braking the drives





- Software for automatic machine shutdown
- Direct drive with high efficiency for motor spindle and NC rotary table
- Warm-up program and stand-by mode
- Automatic deactivation of the compressed air
- Accumulator charging circuit in the hydraulic system of the machine
- Energy-neutral, hydraulic weight compensation for positioning the spindle support
- High-pressure coolant supply with pausing
- Use of energy-saving lamps/energysaving motors

5-axis machining centers with NC rotary and pivoting unit.

HEC 800 X5 in special design with tool tower magazine.

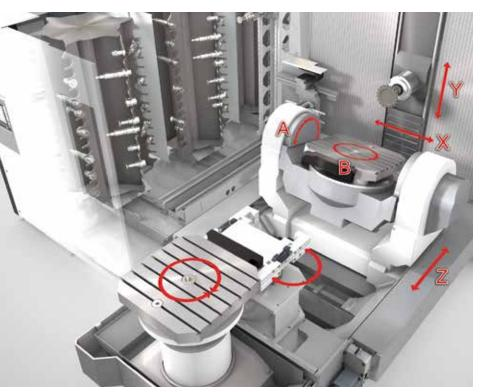




For a further reduction of the production time per work piece, increase of the machining accuracy and assemblyoriented production, the machining centers HEC 500 X5 / HEC 630 X5 / HEC 800 X5 are equipped with a combined NC rotary and pivoting unit. The advantages are the complete production in one clamping and the machining of slanting surfaces and holes without axis interpolation. This allows very high machining accuracies and surface qualities. The two-sided mounting and clamping of the pivot axis guarantees high stability. Absolute direct angle measuring systems ensure highest positioning precision and production accuracy. The reversal error Umax is 3" in the axis A and 2" in the axis B.




NC rotary and pivoting unit and tool tower magazine as option.



Optimum operational safety of the rotary and pivoting unit is achieved by clamping the rotational axis via a hydraulic safety circuit. Likewise, the additional mechanical clamping of the A-axis and mechanically locked clamping cones enhance the safety standard regarding the pallet clamping. The additional package MT X5 Multitasking extends the centers by rotationally symmetric machining such as turning and turn-milling. The basis for this are the NC rotary table with a maximum of 500 rpm and the automatic monitoring of the imbalance.



High process integration with additional package MT (Multitasking).







The complete machining in one clamping is a special challenge in order to further reduce the production and tooling times with a simultaneous increase of the machining quality.

Heckert has a perfect solution for this. The machining centers of the design size 500 to 800 Athletic and the X5-versions can be extended for Multitasking. Thus, these machining centers can additionally be used for rotationally symmetric machining such as turn-milling and turning (internal and external longitudinal cylindrical turning, planar cross turning). The thermo-symmetric machine design with high static and dynamic rigidity, the main spindle with tool clamping by tight fit, the tool holder HSK-T100 for position accuracy and a directly driven NC rotary table provide optimum conditions for this. This rotary table with torque motor allows speeds up to 500 rpm with a maximum drive power up to 81 kW.

Thereby, the centers are equipped with imbalance-reduced pallets and automatic imbalance monitoring. With the package MT, both the processing times and the logistics expenses and the investment costs are reduced.





Flexible production systems for unattended production.

Production line with 3 machining centers HEC 500 Athletic and workpiece transfer by gantry robot for fully.



The machining centers HEC 500 / 630 / 800 Athletic have interfaces for the automatic workpiece, tool and information flow as a precondition for the integration into flexible production systems and production lines.

A wide range of modular system sub-assemblies for tool and workpiece handling, system control, software solutions and devices of process monitoring guarantee a customized production solution. The basic model of the pallet linear storage unit in container form consists of 6 to 10 storage locations, a stacking crane, a load and unload station, MMS control and PC terminal for operation. Additional pallet storage locations and clamping stations can be integrated into the system.

The production systems und production lines can be adapted to the individual tasks with the assembly stations, washing machines, measuring and testing equipment, further machine tools and robot solutions for tool handling. Flexible production system with 6 Machining Centers HEC 630 Athletic, pallet linear storage system and master control for for housing machining from batch size 1up to large scale production.



Turn-key projects as turnkey complete solutions include services such as engineering, overall project planning, delivery package machining centers – system modules – clamping technology – tools, training courses, commissioning, service, maintenance and production support.

High level of effectiveness in the application.



Ready-for-assembly complete machining of bush housings for the railway technology on the HEC 630 Athletic. Implementation as turn-key project from

engineering to training and production support.

Semi-finish and finish machining of crankcases for V8 cylinder diesel engines in 2 clamping positions on the HEC 800 Athletic. High flexibility of machining different crankcases with universal clamping technology and the same tool sets.

Production of housings for rotary feeders for bulk material dosage on the HEC 630 Athletic. Finish machining of the rotor bore hole up to a diameter of 120 mm with bridge tool. Production time reduction by 30 % as a result of fully automatic machining. Flexible complete machining of different pivot housings for haulers on the HEC 500 Athletic with automatically exchangeable NC radial facing slide. Alternative solution with the advantage of reducing the processing time and the logistics expenses compared to machining on lathes.





Technical data.

		HEC 500 Athletic		HEC 500 H/V Athletic
Design work spindle		Horizontal		(Horizontal/vertical milling head)
Design table		NC rotary table		NC rotary table
Clamping area/punched-hole pallet DIN 55201	mm	500 × 500 (630 × 500) (round palle	et Ø 630)	500 × 500 (630 × 500) (Ø 630)
Max. load	kg	1,000 (600 with MT)		1,000 (600 with MT)
Workpiece interference range				
[full circle/flattened]	mm	1,000/1,350		1,000
Max. workpiece and device height	mm	1,050		1,050
Number of changeable pallets		2		2
Pallet change time	S	10		10
Adjustment ranges				
Column longitudinal motion X	mm	1,000		900
Slide rest vertical motion Y	mm	800 (950)		970
Table transverse motion Z	mm	1,000		1,000
Quill stroke	mm	-		-
Rotation range B-axis	deg	0360		0360
Swivel range A-axis	deg	-		-
Work spindle		AC motor	(Motor spindle)	AC motor
Tool holder		HSK-A 100 (SK 50/BT/CAT 50)	(HSK-A 100)	HSK-A 100 (SK 50)*
Drive power	kW	55 (50/50/83) 25% c.d.f.	(82/25% c.d.f.)	30/60% c.d.f.
Torque	Nm	1,500 (958/958/1,500) 25% c.d.f.	(237/25% c.d.f.)	1,088/60% c.d.f.
Speed range	rpm	206,000 (10,000/12,500/7,500)	(5015,000)	206,000
Quill diameter	mm	-		-
Tool change				
Magazine design		Chain (Tower)		Chain (Tower)
Magazine storage locations		40 (60/80/120) (180/270/360/450))	40 (60/80/120) (180/270/360/450)
Max. tool diameter	mm	325 (340)		325 (340)
Max. tool length	mm	700 (450/800)		450 (450)
Max. tool weight	kg	35 (35/50)		35 (35/50)
Chip-to-chip-time	S	4.4 (4.4)		5.4 (5.4)
Traversing velocity				
Working feed, continuous	mm/min	165,000		165,000
Rapid traverse	m/min	65		<u>65</u>
Max. speed B-axis	rpm	80 (500 with MT)		80 (500 with MT)
Max. speed A-axis	rpm	-		-
Max. federate force X/Y/Z	kN	22/18/22 60% ED		22/18/22 60% ED
Coolant system				·
Supply via nozzles	l/min			
Flow rate	l/min	50		- <u>50</u> 2
Pressure Supply through spindle center	bar	2		<u> </u>
Flow rate	l/min	30		30
		15 (50) (80)		15 (50) (80)
Pressure Machine accuracy to VDI/DGQ 3441	bar			
Linear axes X/Y/Z				
Positioning uncertainty P[Tp]	mm	0.006 (0.004)		0.006
Position spread Psmax	mm	0.004 (0.0025)		0.004
Reversal error Umax	mm	0.003 (0.001)		0.003
NC rotary table/B-axis				
Positioning uncertainty P[Tp]	arcsec	6 (4)		6 (4)
Position spread Psmax	arcsec	$-\frac{3(4)}{4(3)}$		4 (3)
Reversal error Umax	arcsec	3 (2)		3 (2)
A-axis				
Positioning uncertainty P[Tp]	arcsec	-		-
Position spread Psmax	arcsec			-
Reversal error Umax	arcsec			-
Dimensions and weights				
Weight	kg	24,500		28,500
Length × Width × Height	m	7.60 × 5.10 × 4.15		7.60 × 5.10 × 4.15
		Sinumerik 840 D sL (Fanuc 31i)		

Values in brackets = options *(HSK-T 100 with MT)

HEC 500 P Athletic	HEC 500 X5	HEC 630 Athletic	HEC 630 H/V Athletic
(NC quill)	Horizontal	Horizontal	(Horizontal/vertical milling head)
NC rotary table	NC rotating and tilting unit	NC rotary table	NC rotary table
500 × 500 (630 × 500) (Ø 630)	500 × 500 (630 × 500) (Ø 630)	630 × 630 (800 × 630) (Ø 800)	630 × 630 (800 × 630) (Ø 800)
1,000 (600 with MT)	800	1,500 (900 with MT)	1,500 (900 with MT)
1,000/1,350	1,000	1,250/1,550	1,250
1,050	650	1,250	1,250
2	2	2	2
10	14	14	14
1.000	1.000	1 200	1 100
1,000 790	<u>1,000</u> 800 (950)	1,200	1,100 970
1,000	1,000	<u>950 (1,100)</u> 1,200	1,200
500	-	1,200	-
		-	
0360	0360	0360	0360
-	<u>-45+91, +4591</u>	- // A	-
AC motor	AC motor (Motor spindle)	AC motor (Motor spindle)	AC motor
HSK-A 100 (SK 50)	HSK-A 100 (SK 50/BT/CAT 50)* (HSK-A 100)	HSK-A 100 (SK 50/BT/CAT 50) (HSK-A 100)	HSK-A 100 (SK 50)*
55/25% c.d.f.	55 (50/50/83)/25% c.d.f. (82/25% c.d.f.)	55 (50/50/83) 25% ED (82/25% c.d.f.)	30/60% c.d.f.
2,470/25% c.d.f.	1,500 (958/958/1,500)/25% c.d.f. (237/25% c.d.f.)	1,500 (958/958/1,500) 25% ED (237/25% c.d.f.)	1,088/60% c.d.f.
204,000	206,000 (10,000) 12,500/7,500 (5015,000)	206,000 (10,000/12,500/7,500) (5015,000)	206,000
125	-	-	-
Chain (Tower)	Chain (Tower)	Chain (Tower)	Chain (Tower)
40 (60/80/120) (180/270/360/450)	40 (60/80/120) (180/270/360/450)	40 (60/80/120) (180/270/360/450)	40 (60/80/120) (180/270/360/450)
325 (340)	325 (340)	325 (340)	325 (340)
800 (450/800)			450 (450)
35 (35/50)		<u>35 (35/50)</u> 4.7 (4.7)	35 (35/50)
5.9 (5.9)	6.9 (6.9)	4.7 (4.7)	5.7 (5.7)
165,000	165,000	165,000	165,000
65	65	65	65
80 (500 with MT)	80 (500 with MT)	70 (500 with MT)	80 (500 with MT)
-	15	-	-
22/18/22 60% ED	22/18/22 60% ED	22/18/22 60% ED	22/18/22 60% ED
50	50	50	50
2	2	2	2
30	30	30	30
15 (50/80)	15 (50/80)	15 (50) (80)	15 (50) (80)
0.006	0.006	0.006 (0.004)	0.006
0.004	0.004	0.004 (0.0025)	0.004
0.003	0.003	0.003 (0.001)	0.003
6 (4)	6 (4)	6 (4)	6 (4)
4 (3)	4 (3)	4 (3)	4 (3)
3 (2)	3 (2)	3 (2)	3 (2)
_	6		-
	4	-	-
-	3	-	-
28,500	27,500	27,200	30,700
7.60 × 5.10 × 4.15	7.60 × 5.10 × 4.15	8.10 × 5.35 × 4.15	8.10 × 5.35 × 4.15
Sinumerik 840 D sL (Fanuc 31i)	Sinumerik 840 D sL (Fanuc 31i)	Sinumerik 840 D sL (Fanuc 31i)	Sinumerik 840 D sL (Fanuc 31i)

Technical data.

		HEC 630 P Athletic	HEC 630 X5	
Design work spindle		(NC quill)	Horizontal	
Design table		NC rotary table	NC rotary and pivoting unit	
Clamping area/punched-hole pallet DIN 55201	mm	630 × 630 (800 × 630) (Ø 800) 630 × 630 (800 × 630) (Ø 800)		
Max. load	kg	1,500 (900 with MT)	1,000	
Workpiece interference range				
[full circle/flattened]	mm	1,250/1,550	1,250	
Max. workpiece and device height	mm	1,250	800	
Number of changeable pallets		2	2	
Pallet change time	S	14	18	
Adjustment ranges				
Column longitudinal motion X	mm	1,200	1,200	
Slide rest vertical motion Y	mm	940	950 (1,100)	
Table transverse motion Z	mm	1,200	1,200	
Quill stroke	mm	500	-	
Rotation range B-axis	deg	0360	0360	
Swivel range A-axis	deg	-	-45+91, +4591	
Work spindle		AC motor	AC motor (Motor spindle)	
Tool holder		HSK-A 100 (SK 50)	HSK-A 100 (SK 50/BT/CAT 50)* (HSK-A 100)	
Drive power	kW	55/25% c.d.f.	55 (50/50/83) 25% c.d.f. (82/25% c.d.f.)	
Torque	Nm	2,470/25% c.d.f.	1,500 (958/958/1,500) 25% c.d.f. (237/25% c.d.f.)	
Speed range	rpm	204,000	206,000 (10,000/12,500/7,500) (5015,000)	
Quill diameter	mm	125	-	
Tool change				
Magazine design		Chain (Tower)	Chain (Tower)	
Magazine storage locations		40 (60/80/120) (180/270/360/450)	40 (60/80/120) (180/270/360/450)	
Max. tool diameter	mm	325 (340)	325 (340)	
Max. tool length	mm	800 (450/800)	800 (450/800) (700 with MT)	
Max. tool weight	kg	35 (35/50)	35 (35/50)	
Chip-to-chip-time	S	6.2 (6.2)	7.2 (7.2)	
Traversing velocity				
Working feed, continuous	mm/min	165,000	165,000	
Rapid traverse	m/min	65	65	
Max. speed B-axis	rpm	70 (500 with MT)	70 (500 with MT)	
Max. speed A-axis	rpm	-	15	
Max. federate force X/Y/Z	kN	20/60% ED	22/18/22 60% ED	
Coolant system				
Supply via nozzles				
Flow rate	l/min	50	50	
Pressure	bar	2	2	
Supply through spindle center				
Flow rate	l/min	30	30	
Pressure	bar	15 (50) (80)	15 (50) (80)	
Machine accuracy to VDI/DGQ 3441				
Linear axes X/Y/Z				
Positioning uncertainty P[Tp]	mm	0.006	0.006	
Position spread Psmax	mm	0.004	0.004	
Reversal error Umax	mm	0.003	0.003	
NC rotary table/B-axis				
Positioning uncertainty P[Tp]	arcsec	6 (4)	6 (4)	
Position spread Psmax	arcsec	4 (3)	4 (3)	
Reversal error Umax	arcsec	3 (2)	3 (2)	
<u>A-axis</u>				
Positioning uncertainty P[Tp]	arcsec	-	6	
Position spread Psmax	arcsec	-		
Reversal error Umax	arcsec	-	3	
Dimensions and weights				
Weight	kg	30,700	30,500	
Length × Width × Height	m	8.10 × 5.35 × 4.15	8.10 × 5.35 × 4.15	
CNC control		Sinumerik 840 D sL (Fanuc 31i)	Sinumerik 840 D sL (Fanuc 31i)	

Values in brackets = options *(HSK-T 100 with MT)

HEC 800 Athletic	HEC 800 H/V Athletic	HEC 800 P Athletic	HEC 800 X5
Horizontal	(Horizontal/vertical milling head)	(NC quill)	Horizontal
NC rotary table	NC rotary table	NC rotary table	NC rotating and tilting unit
800 × 800 (1,000 × 800) (Ø 1,000)	800 × 800 (1,000 × 800) (Ø 1,000)	800 × 800 (1,000 × 800) (Ø 1,000)	8,000 × 800 (1,000 × 800) (Ø 1,000)
	2,000 (1,200 with MT)	2,000 (1,200 with MT)	1,200
2,000 (1,200 with MT)	2,000 (1,200 WILLI WIT)	2,000 (1,200 WILLI WIT)	1,200
4 400/4 750	1.400	4.400/4.750	1.100
1,400/1,750	1,400	1,400/1,750	1,400
1,400	1,400	1,400	1,000
2	2	2	2
18	18	18	22
1,450	1,350	1,450	1,450
1,100(1,300)	970	1,140	1,100 (1,300)
1,300 (2,050)	1,300 (2,050)	1,300 (2,050)	1,300 (2,050)
-	-	500	-
0360	0360	0360	0360
-	-	-	-45+91, +4591
AC motor (Motor spindle)	AC motor	AC motor	AC motor (Motor spindle)
	HSK-A 100 (SK 50)*		HSK-A 100 (SK 50/BT/CAT 50)* (HSK-A 100)
HSK-A 100 (SK 50/BT/CAT 50) (HSK-A 100)		HSK-A 100 (SK 50)	
55 (50/50/83) 25% c.d.f. (82/25% c.d.f.)		55/25% c.d.f.	55 (50/50/83) 25% c.d.f. (82/25% c.d.f.)
1,500 (958/958/1,500) 25% c.d.f. (237/25% c.d.f.)		2,470/25% c.d.f.	1,500 (958/958/1,500) 25% c.d.f. (237/25% c.d.f.)
206,000 (10,000/12,500/7,500) (5015,000)	206,000	204,000	206,000 (10,000/12,500/7,500)(5015,000)
-	-	125	-
Chain (Tower)	Chain (Tower)	Chain (Tower)	Chain (Turm)
40 (60/80/120) (180/270/360/450)	40 (60/80/120) (180/270/360/450)	40 (60/80/120) (180/270/360/450)	40 (60/80/120) (180/270/360/450)
325 (340)	325 (340)	325 (340)	325 (340)
800 (450/800)	450 (450)	800 (450/800)	800 (450/800) (700 with MT)
35 (35/50)	35 (35/50)	35 (35/50)	35 (35/50)
5.0 (5.0)	6.0 (6.0)	6.5 (6.5)	7.5 (7.5)
0.0 (0.0)	0.0 (0.0)	0.0	7.0 (7.0)
165,000	165,000	165,000	165,000
	65		
65		65 60 (500 - 14 MT)	65
60 (500 with MT)	60 (500 with MT)	60 (500 with MT)	60 (500 with MT)
-	-	-	15
22/18/22 60% ED	22/18/22 60% ED	20/60% ED	22/18/22 60% ED
50	50	50	50
2	2	2	2
30	30	30	30
15 (50/80)	15 (50/80)	15 (50/80)	15 (50/80)
0.006 (0,004)	0.006	0.006	0.006
0.004 (0,0025)	0.004	0.004	0.004
0.003 (0,001)	0.003	0.003	0.004
	0.000	0.000	0.000
C (A)	<u>C (4)</u>	<u>C (4)</u>	
<u>6 (4)</u>	6 (4)	6 (4)	6 (4)
4 (3)	4 (3)	4 (3)	4 (3)
3 (2)	3 (2)	3 (2)	3 (2)
•	-	-	6
-	-	-	4
-	-	-	3
31,000	32,500	32,500	35,000
8.50 × 5.50 × 4.15	8.50 × 5.50 × 4.15	8.50 × 5.50 × 4.15	8.50 × 5.50 × 4.15
Sinumerik 840 D sL (Fanuc 31i)	Sinumerik 840 D sL (Fanuc 31i)	Sinumerik 840 D sL (Fanuc 31i)	Sinumerik 840 D sL (Fanuc 31i)



Berthiez Bumotec Dörries Droop + Rein Heckert Scharmann SIP Starrag TTL WMW

Heckert GmbH Otto-Schmerbach-Strasse 15/17 09117 Chemnitz Germany

P +49 371 836 22 88 F +49 371 836 23 98

sales.heckert@starrag.com www.starrag.com



© by Heckert, 07/2015 – 008/V All data furnished in this catalog shall be considered contractually agreed only if confirmed by us separately in writing.